



Electrical outlets are dangerous! Cover sockets with outlet covers when not in use to ensure a safe environment for children.





When doing outdoor winter activities, always be aware of your surroundings. Be cautious of where the power poles and power lines are and avoid going near them.







Holiday Safety Crossword Puzzle

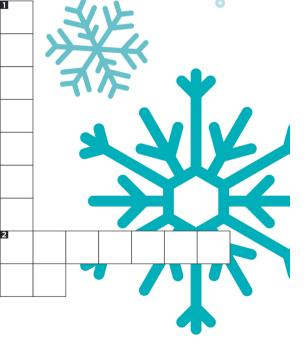
This holiday season, remember to keep safety in mind! Complete the crossword puzzle below. **Tip:** Use the word bank if you need help.

Clues

- **1 Down:** ______ cords used for holiday decorations should be checked for damage or exposed wires.
- **2 Across:** Do not overload electrical _____ with too many decorations or appliances.
- **3 Across:** Turn off all electrical ______ before leaving home or going to sleep.
- **4 Down:** Make sure your Christmas ______ is watered daily.
- 5 Across: Never leave a _____ burning if you're not in the room.

Word Bank

Outlets Decorations Tree Extension Candle





SAFETY FIRST



Being prepared for emergency situations benefits everyone in the family!

Create An Emergency Preparedness Kit

Remember:

You should have enough emergency supplies to last 3 days for each person without outside help. Periodically check your supplies to make sure they are functional and not expired. Add specific items for family pets and members of your household who have special needs.

Food

CANNED OR PACKAGED
NON-PERISHABLE,
READY-TO-EAT FOOD—

nothing that needs to be refrigerated or cooked.

Don't forget a manual can opener and utensils!

□ WATER—1 gallon of water per person, per day

Safety

FIRST AID KIT—Including a well-fitting mask for each family member to protect against dust and smoke.



- FLASHLIGHT—Don't forget extra batteries!
- HAND- OR BATTERY-POWERED RADIO— For NOAA weather alerts and local emergency broadcast information.

www.otec.coop

Comfort

THINK WARMTH & VERSATILITY—

Clothing you can wear in layers, adding or subtracting



as needed. Have a warm blanket, sturdy shoes, and a waterproof tarp. Include a comfort item for each child, such as a stuffed toy or special blanket.

Personal Care

TOILETRIES— Toothbrush and

- toothbrush and toothpaste, etc.
- MEDICINE—Overthe-counter medicines,

prescriptions, extra pair of glasses, etc.

ACTIVITIES—Books, puzzles and/or art supplies to keep occupied. No video games or anything that requires electricity.





Be sure to blow out lit candles in pumpkins, unplug electrical lights and carry a flashlight in the dark while trick or treating to have a safe Halloween!

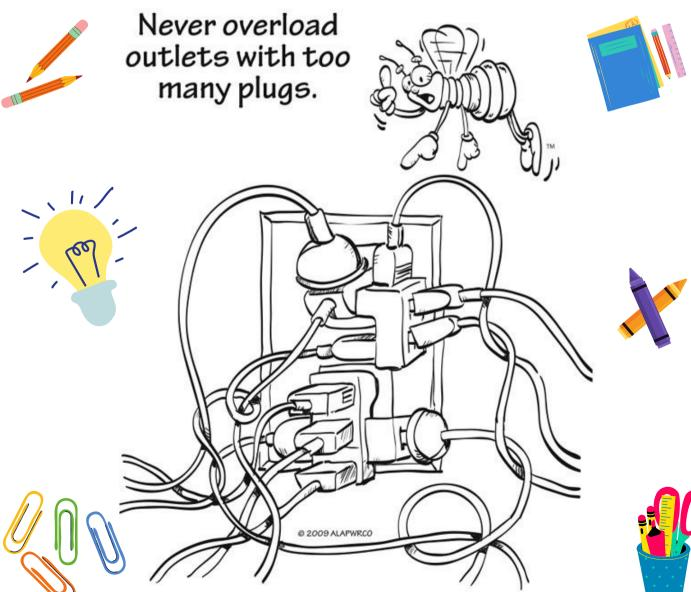






C

With school back in session, remember to inspect all of your outlets for cracks or broken pieces and replace if needed.



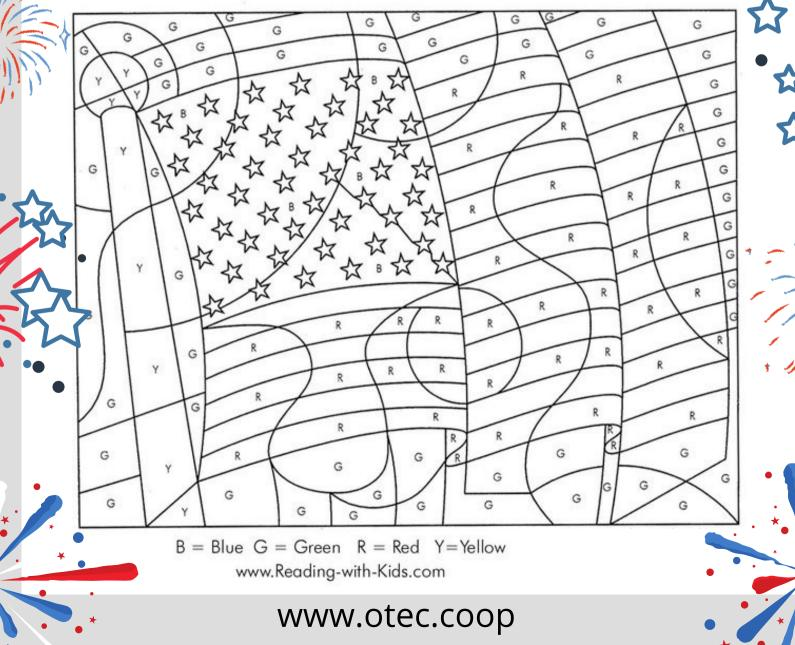


OTEC Mini-Members

July SAFETY

Fireworks Safety:

- Never allow children to light fireworks
- Have a bucket of water or hose nearby in case of mishap
- Sparklers can burn up to 1800 degrees Fahrenheit! This is hot enough to melt glass or aluminum
- Always check your surroundings for dry debris and utility poles





INF SAFF

OUTDOOR SAFETY with Safety Sadie 0 G When playing outside, look up for power lines. Never climb a tree UN near a power line. Safe Learn more... Electricity.org

📋 SCAN ME

OTEC Mini Members

www.otec.coop

April SAFETY

N INTERACTIVE PAGE OTEC Mini

Members

FOR YOUTH!

Sand States and a

Make sure all electric cords are tucked out of the way. Pets might chew on electrical cords, and people might trip and fall.

Electricity Word Search

Can you find all the words about electricity? The words have been placed horizontally, vertically, or diagonally. When you locate a word, draw a circle around it or highlight it.

	i	S	С	υ	i	х	†	n	m	d	k	r	b	m	ŀ	
	h	У	d	r	0	е	I	е	С	t	r	i	С	t		
	V	Z	е	I	е	С	†	r	i	С	i	t	у	b		
	0	U	t	Ι	е	t	W	z	d	t	е	j	Х	g		
	i	m	S	r	е	r	W	i	g	b	С	t	С	е		
	h	b	d	У	U	С	g	S	r	0	j	0	0	n		
)	р	U	р	U	С	I	†	f	W	е	е	W	r	е		
	h	Ι	h	У	е	n	е	r	g	У	е	е	d	r	_	
	b	У	U	е	е	j	е	m	i	W	f	r	С	а		
	W	q	d	g	х	j	0	t	I	С	р	W	е	t		
	V	h	р	r	j	k	†	С	f	а	а	n	V	0	<	
	m	0	i	W	0	r	е	W	0	р	b	Ι	d	r		
ſ		ower enerc	ator			5.00 6.ele	tlet ctrico	al	9.plug 10.hydroelectric							

2.generator 3.cord 4.tower

For more on electrical safety

11.wire

12.electricity



www.otec.coop

7.energy

8. hydro



Spring is near and kids may spend more time outside. A friendly reminder to not climb trees near powerlines or transformer boxes.

CODEBREAKER (or CODEWORD, or CODE CRACKER) WORD PUZZLE


The number in each square corresponds to a letter. The same number represents the same letter. Crack the code and fill the grid by determining which letter relates to which number. To help you get started three word entries have picture clues, and four letters are already in place.

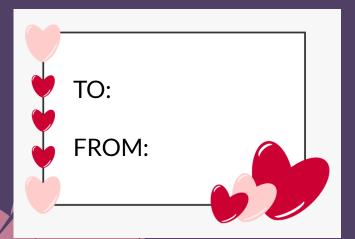
					9	3	5		11	3	1	15	8			ן G		3		de la	9	1		5
1						21			9			19		8		2 R	9	1	1	8	2		15	14
I	1				10	2		4	15	8	3	3			₃ Е		1	6		9			10	
	I					8			1		1	16		2	_	₃ Е	13	3		2	5		3	2
		15	14	14		10	2		12	9	1	10	4			4 N		1	8		16			3
7			10			20			9	1		2	15	9	_	4	7	1	0	11			9	
3		4	1	15		1	9	_	4	1			6			3		4		15	9		13	3
2			4			10			1		2	20	3	15	5	5	8			1		_	10	L
17	,	3	15	2		18	17	,		- (2) ,		-		5	10	2	3	10	19		2	4
18	3		14	L		12	10)	1				1	-			21			4		_	17	L
_		7		7			19)			~			7		1	15	5			6			5
8	_	15	13	3		2	4		5		-			1			22	1	0	12	9	_	15	14
_		14		3			1	_	9	2	1	18	5	ľ		5		1	8		4			2
1	_	10	3	2		5			1		1	19		15	5	8	8	9		8	19		12	3
		4		5	_	21	9	_	4	15	1	14	16			10		8			8			11
15	5		15			10			15		2	24	3	3	_	21	5	1	5	24	3		5	
14	ŀ	10	14	10		4	19)	8	5			15			10		9	8		3			
8			19			5	2		19	2		4	18	10)	13	3	2					2	
10)	19	8	12		10	10)	2	5		1	8	2	A	3	1	3		40	(k	
2			3		4	2	ī		3		1	14	16	15	5	2	6			K.	3 8	N.		A.
ſ	1	2	1.4.1	100	5	6	7	8	9	10	11	12	13	14	15	16	17	18	19	20	21	22	23	24
	G	R	EI	N																				

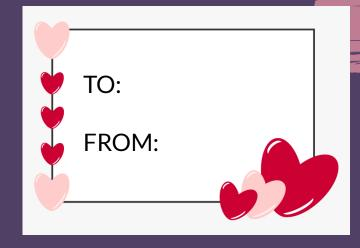
www.otec.coop

February SAFETY

Electric outlets are only for plugs. Teach children not to stick fingers or other objects in electric outlets. Place electrical outlet covers on for added safety.







AN INTERACTIVE

PAGE

OTEC

Mini

Members

FOR YOUTH!

tic · tac · toe

CHILDREN BIRTH TO 5 YRS SIGN UP





📮 SCAN ME

www.otec.coop



Avoid sledding or playing in the snow near electric substations and utility poles. Look for hazard signs and avoid those areas.

Let it snow BLIZZARD ** COAT COLD DECEMBER EARMUFFS S FEBRUARY H K 0 H X 0 FIREPLACE J J Т S V J C FLURRIES B E FROZEN GLOVES Ι C Т HOT CHOCOLATE Ζ 0 OM 0 1 ICE Ζ R U н E B ICE SKATES Q ICICLE J .Т υ JANUARY S MK C 5 W U MITTENS F Ζ E 0 S N N 0 SCARF SHOVEL х N SLED SLUSH ΗU S S SNOWBALL E т SNOWFLAKE U G D SNOWMAN E Ζ M κ Ι C S C SWEATER N TR E K Е Q N X D D т 0 WINTER JL Е SL F S K A Т MMN QQAX J www.otec.coop